

CLASS A INDUSTRIAL SPACE FOR LEASE OR PURCHASE

± 224,490 SF TOTAL

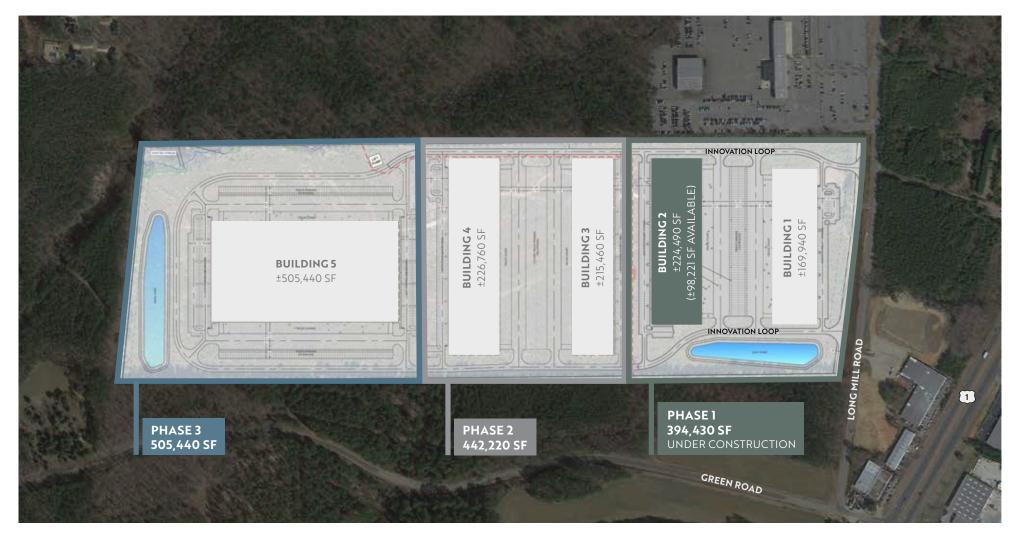
± 98,221 SF AVAILABLE (DIVISIBLE)

UNDER CONSTRUCTION

BUILDING 2 2415 INNOVATION LOOP | YOUNGSVILLE, NC 27596



SITE PLAN OPTION 1



ALEXIS LAMBETH

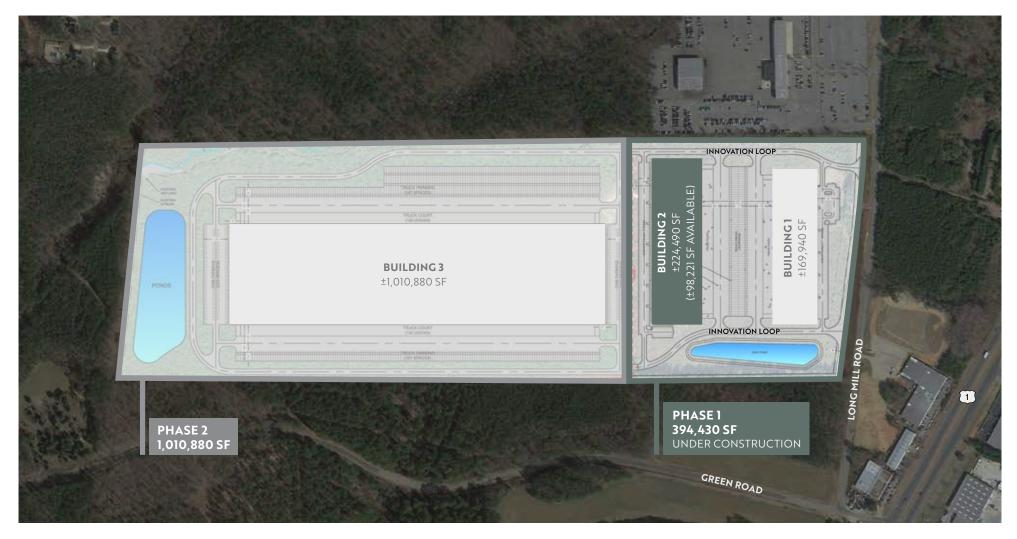
Partner, Industrial Services (919) 524.3593 alexis.lambeth@foundrycommercial.com



1

Although the information contained herein was provided by sources believed to be reliable, Foundry Commercial makes no representation, expressed or implied, as to its accuracy and said information is subject to errors, omissions or changes.

SITE PLAN OPTION 2



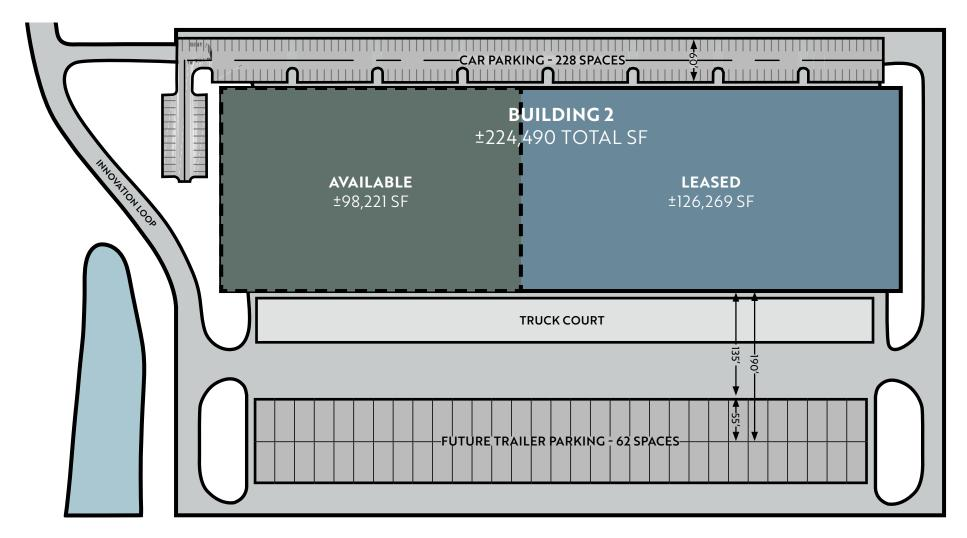
ALEXIS LAMBETH

Partner, Industrial Services (919) 524.3593 alexis.lambeth@foundrycommercial.com



Although the information contained herein was provided by sources believed to be reliable, Foundry Commercial makes no representation, expressed or implied, as to its accuracy and said information is subject to errors, omissions or changes.

BUILDING 2 SITE PLAN



ALEXIS LAMBETH

Partner, Industrial Services (919) 524.3593 alexis.lambeth@foundrycommercial.com

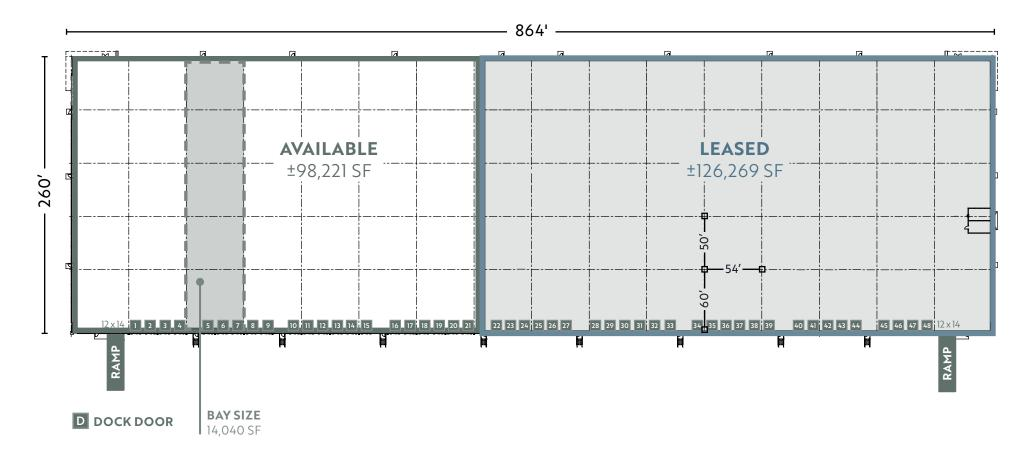


Although the information contained herein was provided by sources believed to be reliable, Foundry Commercial makes no representation, expressed or implied, as to its accuracy and said information is subject to errors, omissions or changes.

PROPERTY WEBSITE

BUILDING 2 Floor plan

±98,221 SF AVAILABLE (DIVISIBLE)



ALEXIS LAMBETH

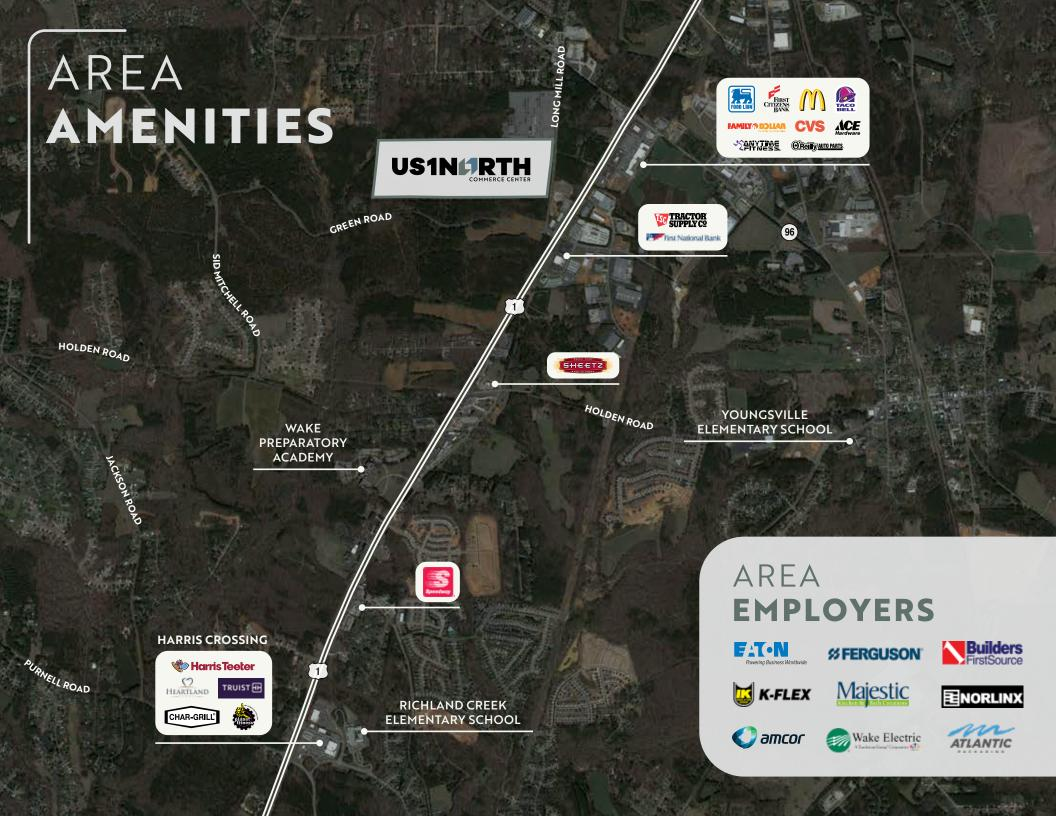
Partner, Industrial Services (919) 524.3593 alexis.lambeth@foundrycommercial.com

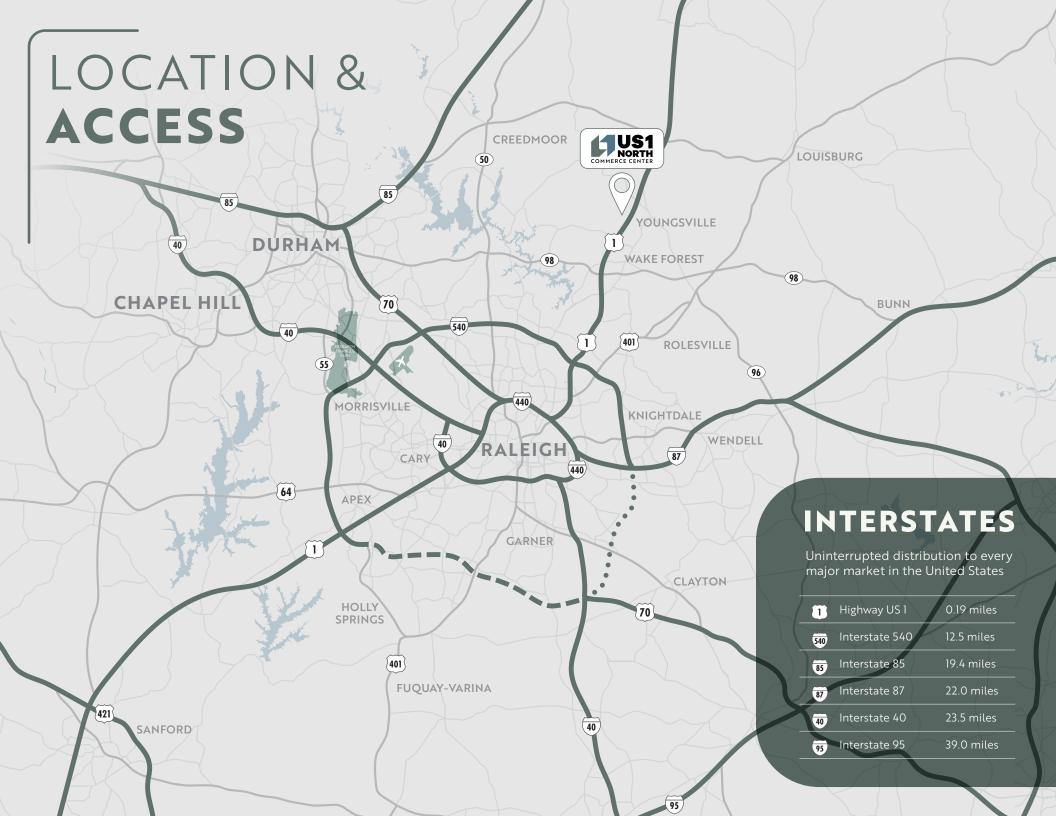


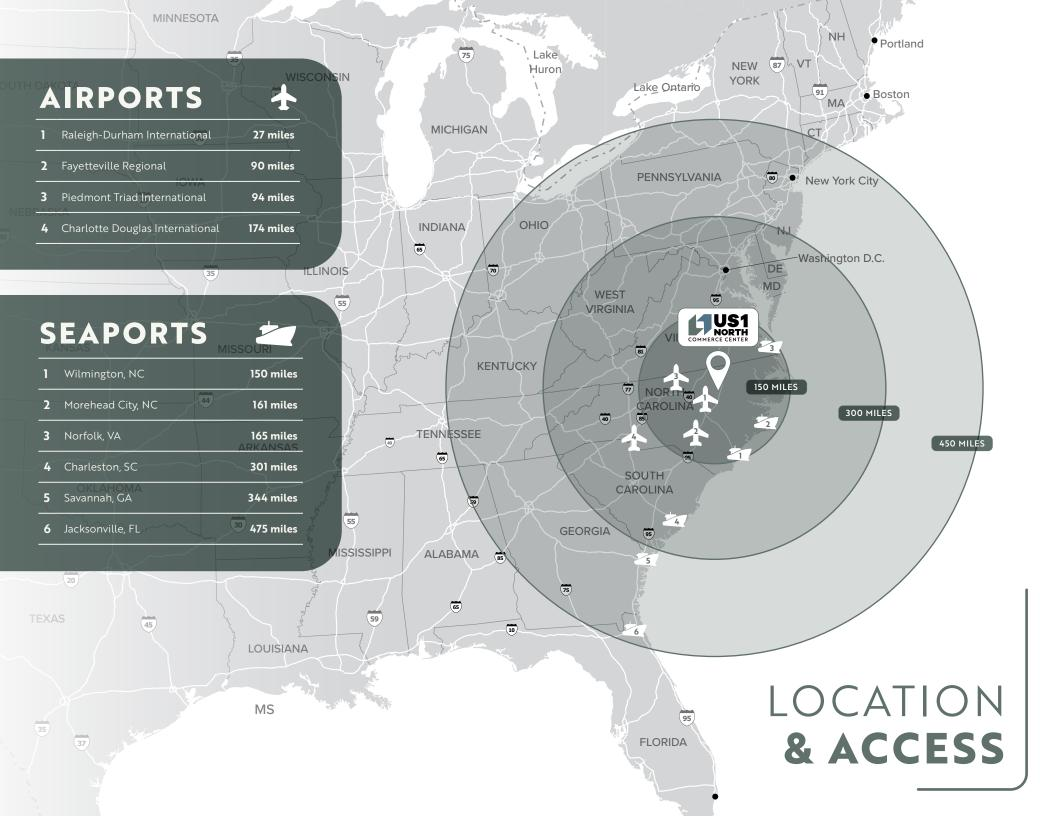
Although the information contained herein was provided by sources believed to be reliable, Foundry Commercial makes no representation, expressed or implied, as to its accuracy and said information is subject to errors, omissions or changes.

BUILDING 2 FEATURES

BUILDING NAME	US-1 North - Building 2	COLUMN SPACING	54'x50' with 60' speed bay
ADDRESS	2415 Innovation Loop Youngsville, NC 27596	SPRINKLER SYSTEM/TYPE	ESFR with K-17 sprinkler heads
COUNTY	Franklin	LOADING	48 (9'x10') manual dock doors with bumpers
DATE AVAILABLE	Q1 2024		2 (12'x14') drive-in doors
LEASE RATE	Call for pricing	PAVED PARKING	228
TICAM	TBD	TRAILER PARKING/OUTSIDE STORAGE	62 trailer parks available
NCPIN:	1843-63-0059	TRUCK COURT DEPTH	135' expandable to 190'
ZONING	General Business (GB) ZONING INFO	LIGHTING	LED per tenant spec
NO. OF ACRES	±22.83 acres	ELECTRICAL CAPACITY	277/480 Volt 3-phase 4-wire 2,000 Amp Electrical Service with two (2) 600 amp/480 volt 3-phase tenant panels
BUILDING DIMENSIONS	864' x 260'		
PARK TOTAL SF	±1,342,000 SF	ELECTRICAL PROVIDER	Duke Energy Progress
AVAILABLE SF	±98,221 SF (Divisible)	NATURAL GAS SERVICE PROVIDER	Dominion Energy
BAY SIZE	±14,040 SF	WATER AND SEWER PROVIDER	Franklin County Public Utilities
EXTERIOR WALL MATERIAL	Concrete tilt wall construction	SEWER LINE	6″
ROOFING MATERIAL	45 mil white TPO with R-15 poly-iso insulation (R-25 above office areas)	WATER MAIN SIZE	3"
FLOOR THICKNESS	6", unreinforced over 6" aggregate base with 10 MIL vapor-barrier	TELECOM PROVIDER	TBD
CEILING HEIGHT	32' after speed bay	HVAC	Heat for freeze protection (to 50°F) Roof top make-up air units for air circulation







ALEXIS LAMBETH

Partner, Industrial Services alexis.lambeth@foundrycommercial.com (919) 524.3593



