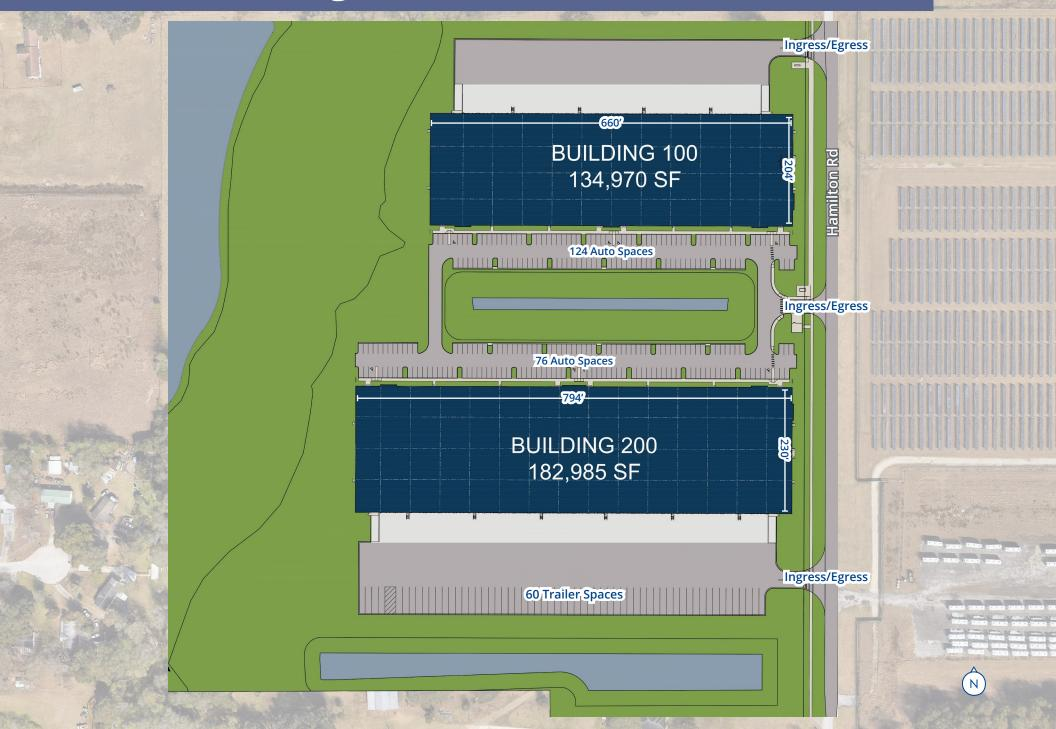
HAMILTON LOGISTICS CENTER-



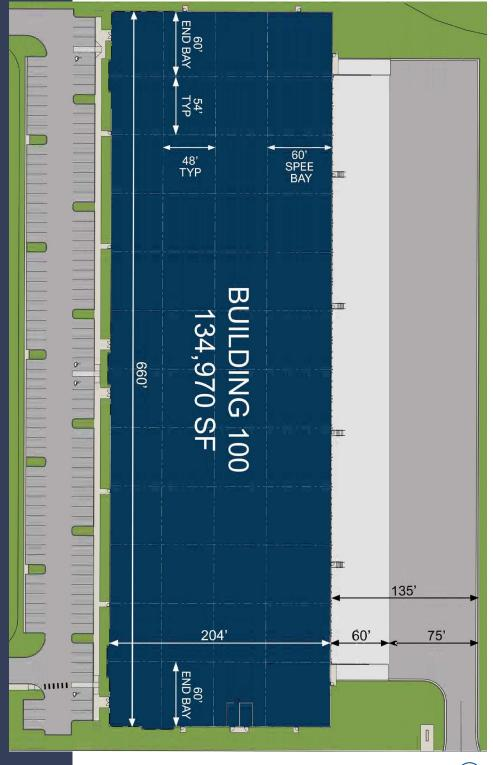


Site Plan Kicking Off Construction in Q1 2024



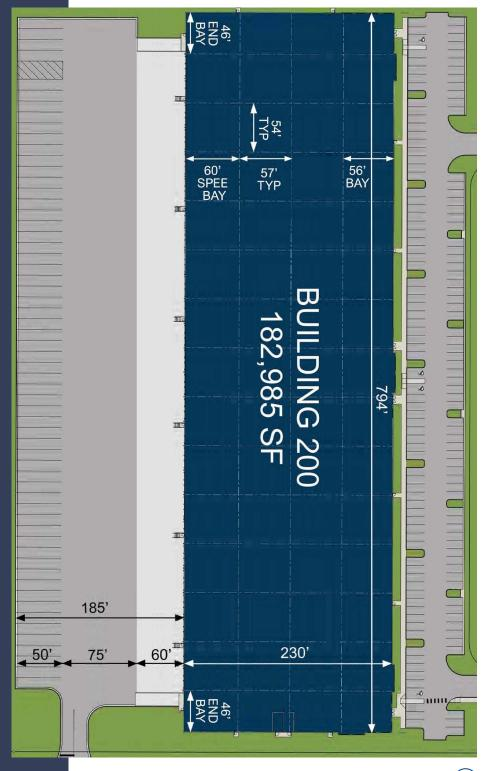
Building 100

Available Size:	134,970 SF	
Minimum Divisble:	±45,288 SF	
Availability:	Q4 2024/Q1 2025	
Office:	BTS	
Warehouse Lighting:	LED	
Dock-High Positions:	36 doors (9' x 10')	
Drive-In Ramps:	2 ramps (12′ x 14′ door)	
Load Type:	Rear-Load	
Year Built:	Proposed	
Construction:	Tilt-Wall	
Building Dimensions:	660' (w) x 204' (d)	
Column Spacing:	54' (w) x 48' (d)	
Speed Bay:	60'	
Clear Height:	32'	
Slab Thickness:	7" reinforced steel	
Fire Suppression:	ESFR	
Roof:	TPO with LTTR R-20 insulation	
Truck Court Depth:	135′	
Auto Parking:	124 spaces (0.92/1,000 SF ratio)	
Trailer Parking:	None	
Flood Zone:	A	
Zoning:	BPC-1	



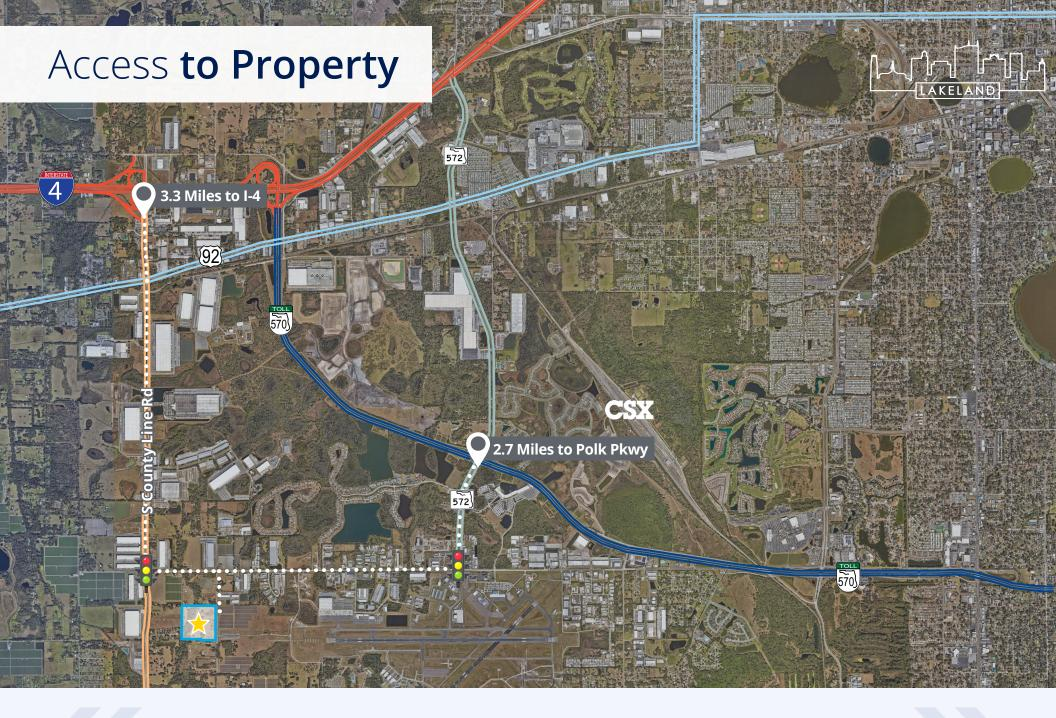
Building 200

Available Size:	182,985 SF	
Minimum Divisble:	±60,260 SF	
Availability:	Q4 2024/Q1 2025	
Office:	BTS	
Warehouse Lighting:	LED	
Dock-High Positions:	46 doors (9' x 10')	
Drive-In Ramps:	2 ramps (12' x 14' door)	
Load Type:	Rear-Load	
Year Built:	Proposed	
Construction:	Tilt-Wall	
Building Dimensions:	794' (w) x 230' (d)	
Column Spacing:	54' (w) x 57' (d)	
Speed Bay:	60'	
Clear Height:	32'	
Slab Thickness:	7" reinforced steel	
Fire Suppression:	ESFR	
Roof:	TPO with LTTR R-20 insulation	
Truck Court Depth:	190' (including 55' trailer parks)	
Auto Parking:	148 spaces (0.81/1,000 SF ratio)	
Trailer Parking:	60 spaces (3.28/10,000 SF ratio)	
Flood Zone:	A	
Zoning:	BPC-1	



Property **Rendering**





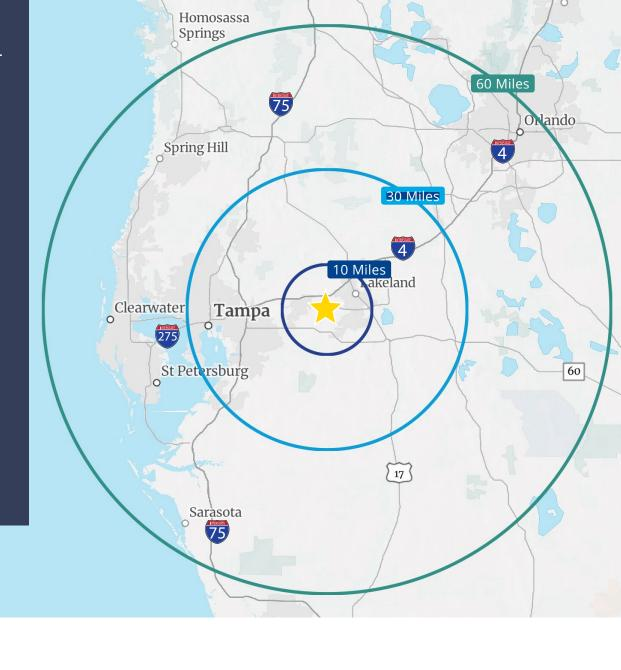
30 Miles West to **Tampa**

60 Miles East to **Orlando**

Centrally Located off I-4

Key Distances

	Polk Parkway	2.7 Miles
	Interstate 4	2.9 Miles
1:1	Highway 60	5.1 Miles
	Interstate 75	19.0 Miles
	Lakeland Linder Int'l Airport	2.0 Miles
-0-\(\overline{\Omega}\)-0-	Tampa Int'l Airport	35.5 Miles
	Orlando Int'l Airport	60.0 Miles
$\widehat{ }\widehat{ }\widehat{ }\widehat{ }$	Tampa	29.5 Miles
	Orlando	60.7 Miles
	Ocala	113.0 Miles
	CSX Intermodal Winter Haven	28.0 Miles
<i>L</i> ,,,,,,,,,,,,,,,,,,,,,,,,,,,,,,,,,,,,	CSX Intermodal Tampa	26.8 Miles



Major MSAs 2022 Population













Up to 317,955 SF Industrial for Lease | Kicking Off Construction Q1 2024



4830 W. Kennedy Blvd. Suite 300 Tampa, FL 33609 +1 813 221 2290 This document has been prepared by Colliers for advertising and general information only. Colliers makes no guarantees, representations or warranties of any kind, expressed or implied, regarding the information including, but not limited to, warranties of content, accuracy and reliability. Any interested party should undertake their own inquiries as to the accuracy of the information. Colliers excludes unequivocally all inferred or implied terms, conditions and warranties arising out of this document and excludes all liability for loss and damages arising there from. This publication is the copyrighted property of Colliers and /or its licensor(s). © 2024. All rights reserved. This communication is not intended to cause or induce breach of an existing listing agreement. Colliers International Florida, LLC.