

LEASE RATE FOR WAREHOUSE

\$8.00 GROSS

LEASE RATE FOR COVERAGE STORAGE

\$4.00 GROSS

PROPERTY HIGHLIGHTS

- 2 buildings totaling ±18,529 SF
- ±2,242 SF available at warehouse 3 | Self-storage
- ±16,287 SF available at covered storage 4 | Subdividable
- Zoning: M-1
- In-town site, located one stoplight from I-20



VIRTUAL TOUR (>)



CHUCK SALLEY, SIOR

Managing Director +1 803 401 4266 chuck.salley@colliers.com THOMAS BEARD, SIOR

Vice President +1 803 401 4247 thomas.beard@colliers.com JOHN PEEBLES, SIOR

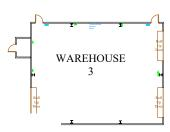
Senior Brokerage Associate +1 803 401 4226 john.peebles@colliers.com



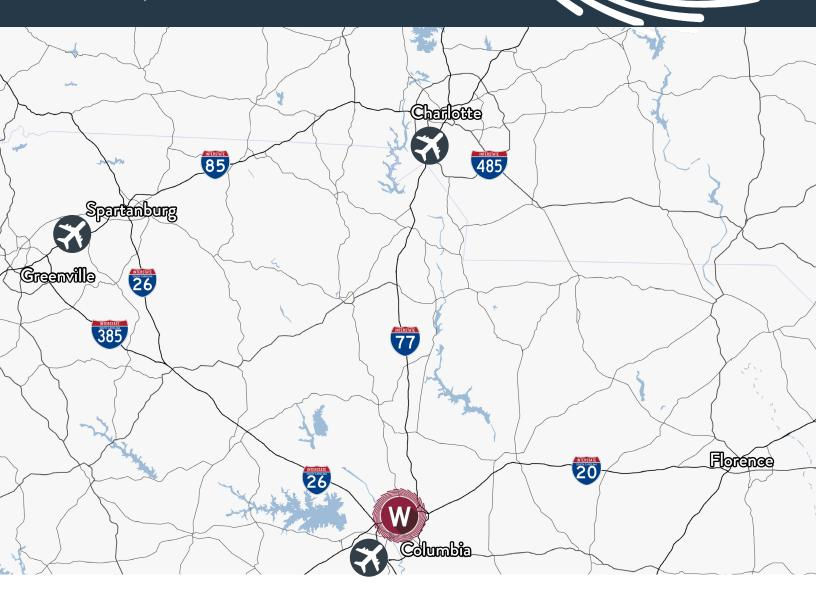
FLOOR PLANS



Space Assessment	
Space Description	SF
WAREHOUSE 3	2242
COVERED STORAGE 4	16287
Total SF	18529



FOR LEASE | SHAKESPEARE INDUSTRIAL PARK

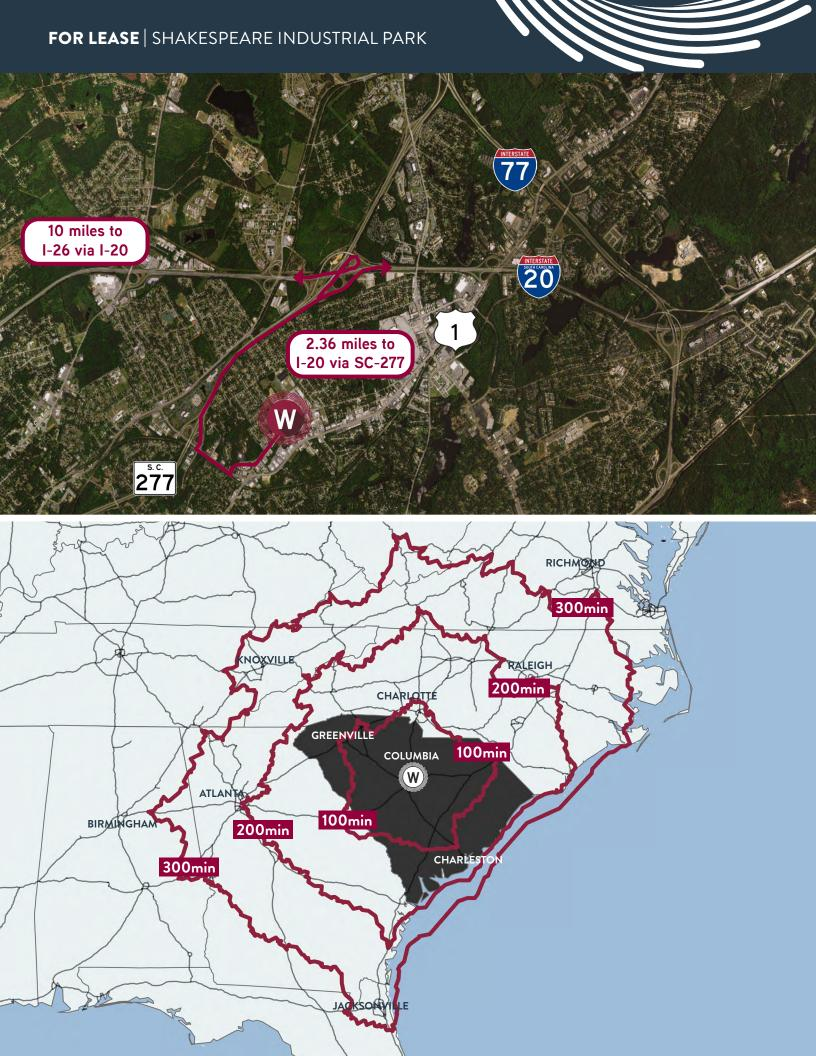


THE AREA

Located in Columbia, the site is situated in the central part of South Carolina, midway between Atlanta and Charlotte via Interstate 20 and Interstate 77.

DISTANCE

Interstate 20	±2.36 miles
Interstate 77	±3.2 miles
Interstate 26	±10.3 miles
Columbia Metropolitan Airport	±17.8 miles
Charlotte Douglas International Airport	±90.3 miles
North Charleston Terminal Port of Charleston	±113.6 miles



FOR LEASE | SHAKESPEARE INDUSTRIAL PARK

Colliers

CHUCK SALLEY, SIOR Managing Director +1 803 401 4266 chuck.salley@colliers.com THOMAS BEARD, SIOR Vice President +1 803 401 4247 thomas.beard@colliers.com

McLane Foods

Corporation

JOHN PEEBLES, SIOR Senior Brokerage Associate +1 803 401 4226 john.peebles@colliers.com Augusta Portable Storage

Lanter

Delivery Systems

Copyright © 2023 Colliers International. Information herein has been obtained from sources deemed reliable, however its accuracy cannot be guaranteed. The user is required to conduct their own due diligence and verification.

