

LEASE RATE FOR WAREHOUSE

\$7.50

\$1,750 PER ACRE

#### **PROPERTY HIGHLIGHTS**

- 2 buildings totaling ±11,538 SF
- ±3.5 acres available for lease
- ±4,115 SF warehouse space available for lease at building 12
- Available bonus areas: ±1,904 SF covered bays at building 12 and ±2,400 SF open shed at building 13 free of charge
- Zoning: M-1
- In-town site, located one stoplight from I-20

VIEW LISTING (>)

VIRTUAL TOUR (>)

**Colliers** 

CHUCK SALLEY, SIOR

Managing Director +1 803 401 4266 chuck.salley@colliers.com THOMAS BEARD, SIOR


Vice President +1 803 401 4247 thomas.beard@colliers.com JOHN PEEBLES, SIOR

Senior Brokerage Associate +1 803 401 4226 john.peebles@colliers.com










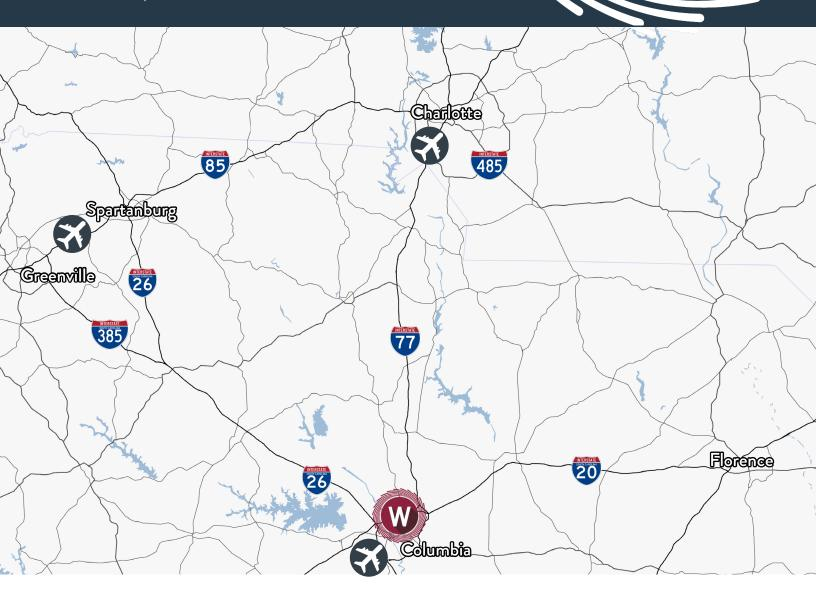


## **FLOOR PLAN**



Space Assessment	
Space Description	SF
WAREHOUSE & COVERED BAYS 12	6019
WAREHOUSE & COVERED BAY 12 - LEASED	3119
Total SF	9138

# FOR LEASE | SHAKESPEARE INDUSTRIAL PARK

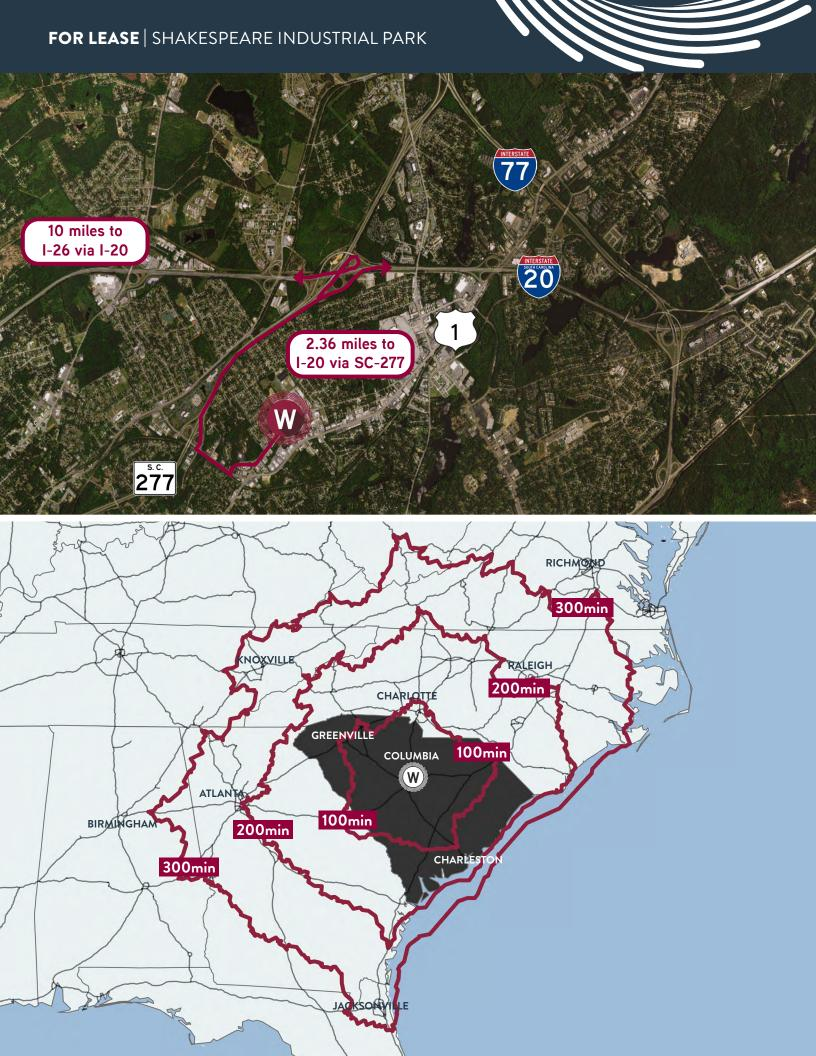


### **THE AREA**

Located in Columbia, the site is situated in the central part of South Carolina, midway between Atlanta and Charlotte via Interstate 20 and Interstate 77.

#### **DISTANCE**

Interstate 20	±2.36 miles
Interstate 77	±3.2 miles
Interstate 26	±10.3 miles
Columbia Metropolitan Airport	±17.8 miles
Charlotte Douglas International Airport	±90.3 miles
North Charleston Terminal Port of Charleston	±113.6 miles





# Colliers

CHUCK SALLEY, SIOR Managing Director +1 803 401 4266 chuck.salley@colliers.com THOMAS BEARD, SIOR Vice President +1 803 401 4247 thomas.beard@colliers.com JOHN PEEBLES, SIOR Senior Brokerage Associate +1 803 401 4226 john.peebles@colliers.com

Copyright © 2023 Colliers International. Information herein has been obtained from sources deemed reliable, however its accuracy cannot be guaranteed. The user is required to conduct their own due diligence and verification.

