

\$3.85 PSF NNN **FOR SALE:**

CONTACT BROKERS FOR PRICING

VIEW LISTING (>)

VIRTUAL TOUR (>)

southeastindustrial properties.com

WATCH VIDEO (>)

• Building area:

±172,863 SF TOTAL

 Available area: Warehouse B: ±81,295 SF (includes ±1,102 SF of office space)

• Site: ±30.66 acres

 Clear height: 20'-21'10" (13'7"-14'2" under crane hooks)

 Paved trailer parking/outdoor storage: ±1.8 acres Construction:

Walls: 8" concrete block

Roof: Single ply membrane over rigid insulation over 22 gauge metal deck; exterior roof drains

Floors: 6" concrete

• Cranes: 10 cranes: (9) 2-ton, (1) 6-ton

Colliers

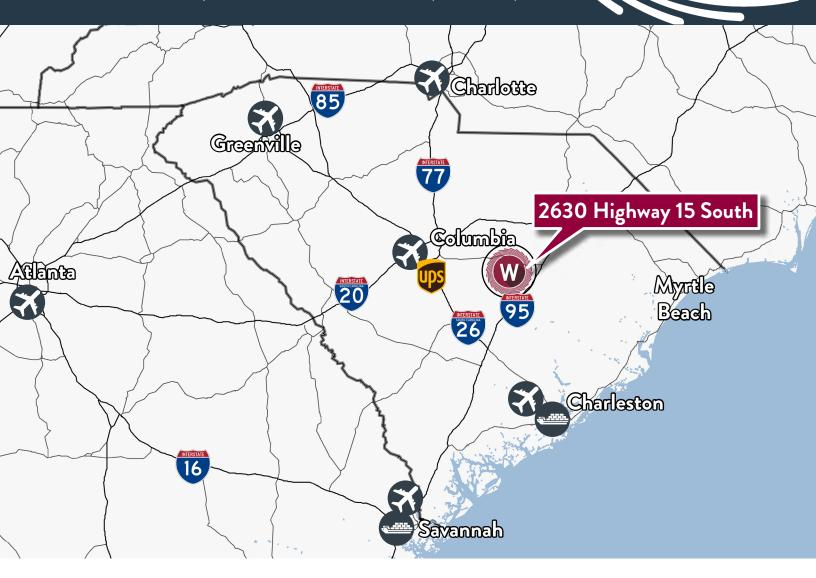
CHUCK SALLEY, SIOR

Managing Director +1 803 401 4266 chuck.salley@colliers.com THOMAS BEARD, SIOR

Vice President +1 803 401 4247 thomas.beard@colliers.com JOHN PEEBLES, SIOR

Senior Brokerage Associate +1 803 401 4226 john.peebles@colliers.com

FOR SALE/LEASE | 2630 HIGHWAY 15 SOUTH, SUMTER, SC



THE AREA

Located in central South Carolina, Sumter County is home to Shaw Air Force Base. The county has a population of 108,000 and a population of 1.2 million within a 45-mile radius. For global industry, Sumter County offers strategic advantages including: close proximity to major markets, manufacturers and tier suppliers as well as ports on the Eastern Seaboard; a skilled workforce; rapid transportation and market reach; and lower costs of operation. These advantages support success across multiple sectors such as manufacturing, aerospace and biomedical. Learn more on the Sumter Edge website.

DISTANCE

Interstate 95	±16 miles
Interstate 20	±38 miles
Interstate 77	±54miles
Interstate 26	±50 miles
Columbia Metropolitan Airport	±52 miles
Port of Charleston	±96 miles

PROPERTY FEATURES



CLEAR HEIGHT 20' - 21'10" (13'7"-14'2" under crane hooks)



SPRINKLERS 100% wet



COLUMN SPACING 40'x30' (predominant)



Power: 2,000 KVA transformer, 3,000 amp switch gear with 54 distribution panels (full building)

Gas: 2" line Water: 12" main

Sewer: 8" main




LIGHTINGT-8 fixtures with motion sensors



DOCKS
2 dock-high doors
(9'x10')
1 drive-in door
(14'x16')









FOR SALE/LEASE 2630 HIGHWAY 15 SOUTH, SUMTER, SC



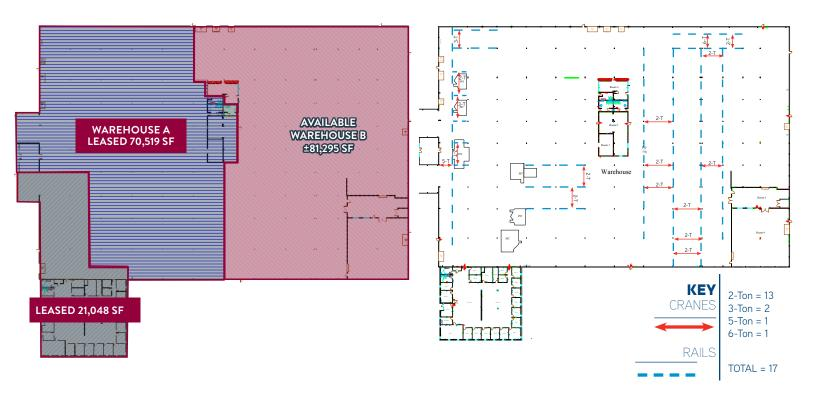
VIRTUAL TOUR ()

VIEW LISTING (>)

southeastindustrial properties.com

FLOOR PLAN

CRANE PLAN



Colliers

CHUCK SALLEY, SIOR Managing Director

+1 803 401 4266 chuck.salley@colliers.com

THOMAS BEARD, SIOR

Vice President +18034014247 thomas.beard@colliers.com JOHN PEEBLES, SIOR

Senior Brokerage Associate +1 803 401 4226 john.peebles@colliers.com

This document has been prepared by Colliers International for advertising and general information only. Colliers International makes no guarantees, representations or warranties of any kind, expressed or implied, regarding the information including, but not limited to, warranties of content, accuracy and reliability. Any interested party should undertake their own inquiries as to the accuracy of the information. Colliers International excludes unequivocally all inferred or implied terms, conditions and warranties arising out of this document and excludes all liability for loss and damages arising there from. This publication is the copyrighted property of Colliers International and/or its licensor(s). ©2024. All rights reserved.

